VAISALA www.vaisala.com

DMT340 Series Dewpoint and Temperature Transmitters for Very Dry Conditions



Features/Benefits

- Measures dew point from -60 °C to +80 °C (-76 ... +176 °F) with an accuracy of ±2 °C (±3.6 °F)
- Vaisala DRYCAP® sensor provides accurate, reliable measurement with excellent long-term stability and a fast response time
- Condensation-resistant
- Unique auto-calibration feature
- Compatible with Vaisala DRYCAP® Hand-Held Dewpoint Meter DM70
- NIST traceable calibration (certificate included)
- Graphical display and keypad for convenient operation
- Optional alarm relays and mains power supply module
- Analog outputs, RS232/485, WLAN/LAN
- MODBUS protocol support (RTU/TCP)

The Vaisala DRYCAP® Dewpoint and Temperature Transmitter Series DMT340 is designed for industrial low-humidity applications such as compressed air drying and metal treatment. The transmitters are very reliable, easy to use, and economical to maintain.

Stability at Low Dew Points

The Vaisala DRYCAP® sensor is immune to particulate contamination, water condensation, oil vapor, and most chemicals. Since the sensor is condensation-resistant, its performance is unmatched in low dew point applications where water spikes occur in the process. The sensor recovers rapidly from contact with free water.

Unique Auto-Calibration Feature

The stability of the DMT340 series is due to its unique auto-calibration function, developed by Vaisala. This



The display shows measurement trends, real-time data, and measurement history.

feature allows the transmitter to perform calibration and adjustment by itself while the measured process is running. If the measurement accuracy is not confirmed, corrections are made automatically. The procedure is so quick and corrections so minor that it causes no disruption, ensuring easy maintenance and high performance. To maintain high performance, transmitters can be sent to Vaisala for calibration. Calibration intervals depend on the application; in normal conditions it is recommended to have calibration performed every two years.

Graphical Display of Measurement Data and Trends for Convenient Operation

The DMT340 features a large numerical and graphical display with a multilingual menu and keypad. It allows users to easily monitor operational data, measurement trends, and access measurement history for the past 12 months.

The optional data logger, with real-time clock, makes it possible to generate over four years of measurement history and zoom in on any desired time or time frame.

The display alarm allows tracking of any measured parameter, with freely configurable low and high limits.

Versatile Outputs and Data Collection

The DMT340 can support up to three analog outputs; an isolated galvanic power supply and relay outputs are also available.

For serial interface the USB connection, RS232, and RS485 can be used.

DMT340 is also capable of applying the MODBUS communication protocol and, together with an appropriate connection option, provides either MODBUS RTU (RS485) or MODBUS TCP/IP (Ethernet) communication.

The data logger, with real-time clock and battery backup, guarantees reliable logging of measurement data for over four years. The recorded data can be viewed on the local display or transferred to a PC with Microsoft Windows® software. The transmitter can also be connected to a network with an optional (W)LAN interface, which enables a (wireless) Ethernet connection. A USB service cable makes it easy to connect the DMT340 to a PC via the service port.

Easy Installation

DMT340 transmitters are delivered installation-ready, with a variety of installation options to choose from.



The Vaisala DRYCAP® Hand-Held Dewpoint Meter DM70 is ideal for fieldchecking DMT340 transmitters.



The DMT341 is made for installations in dry rooms where the entire dew point transmitter needs to be inside the dry space. The concept is easy to clean and suitable also for cleanrooms.

Specifications

DMT341 for Installations in Dry Spaces

Temperature range

Transmitter body -40 ... +60 °C

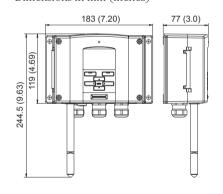
(-40 ... +140 °F)

With display 0 ... +60 °C

(+32 ... +140 °F)

Dimensions

Dimensions in mm (inches)





The DMT342 probe is installed using a flange or sampling cell. The small probe is ideal for integration into larger equipment.

Probe Specifications

DMT342 with Small Size Flanged Probe

Pressure range 0 ... 50 bar/0 ... 725 psia Mechanical durability up to 250 bar/

3625 psia

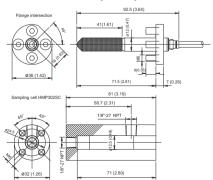
Probe diameter 12 mm/0.5"

Installation

Flange 36 mm/1.4" Sampling cell HMP302SC

Dimensions

Dimensions in mm (inches)





The DMT344 features a threaded connection for extended pressures with different fitting-body options. It is ideal for permanent installation into pressurized or vacuum processes.

Probe Specifications

DMT344 with Probe for **High Pressures**

Pressure range 0 ... 50 bar/0 ... 725 psia Mechanical durability up to 100 bar/ 1450 psia

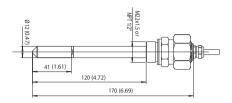
Probe diameter 12 mm/0.5"

Installation

Fitting body M22 x 1.5 Fitting body NPT 1/2"

Dimensions

Dimensions in mm (inches)





The DMT347 probe is ideal for tight spaces with a thread connection. The small probe is installed using Swagelok® connectors.

Probe Specifications

DMT347 with Small-Sized Probe

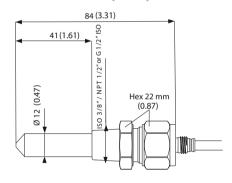
Pressure range 0 ... 10 bar/0 ... 145 psia Mechanical durability up to 10 bar/ 145 psia

Probe diameter 12 mm/0.5" Installation

Fitting body R 3/8" ISO Fitting body G 1/2" ISO Fitting body NPT 1/2"

Dimensions

Dimensions in mm (inches)





The DMT348 is ideal for installation into pressurized processes where the probe needs to be able to be removed while the process is running. The probe depth is adjustable.

Probe Specifications

DMT348 with Probe for **Pipeline Installations**

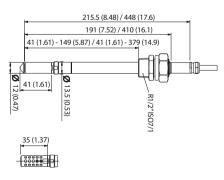
Pressure range 0 ... 40 bar/0 ... 580 psia Adjustable length 41 ... 149/371 mm/ 1.61 ... 5.87/14.6"

Installation

Fitting body R1/2" ISO Fitting body NPT 1/2" Ball-valve set BALLVALVE-1 Sampling cell DMT242SC or DMT242SC2

Dimensions

Dimensions in mm (inches)



Optional filter for low pressures (suitable for all models)

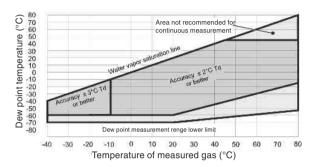
Technical Data

Measured Parameters

DEW POINT Sensor Vaisala DRYCAP®180M Measurement range -60 ... +80 °C (-76 ... +176 °F) Td -60 ... +45 °C (-76 ... +113 °F) Td For continuous use Accuracy

±2 °C/±3.6 °F up to 20 bar/290 psia (see the accuracy graph below)

20 ... 50 bar/290 ... 725 psia additional inaccuracy +1 °C Td



Dew point accuracy vs. measurement conditions

Response time 63% [90%] at +20 °C gas temperature Flow rate 1 l/min and 1 bar pressure -60 ... -20 °C Td (-76 ... -4 °F Td) 5 s [10 s] -20 ... -60 °C Td (-4 ... -76 °F Td) 45 s [10 min]

TEMPERATURE

Measurement range 0 ... +80 °C (+32 ... +176 °F) ±0.2 °C at room temperature Accuracy Pt100 RTD Class F0.1 IEC 60751 Temperature sensor

RELATIVE HUMIDITY

Measurement range 0 ... 70 %RH

Accuracy (RH <10 %RH, at + 20 °C) ± 0.004 %RH + 20% of reading

10 ... 2500 ppm Measurement range (typical) Accuracy (at + 20 °C, 1 bar) 1 ppm + 20% of reading

Other measurement parameters available (model-dependent): mixing ratio, absolute humidity, pressure dew point calculated to 1 bar, temperature difference (T-Td), water vapor pressure

Operating Environment

Operating temperature		
for probes	-40 +80 °C (-40 +176 °F)	
Mechanical durability	up to +180 °C (+356 °F)	
of transmitter body	-40 +60 °C (-40 +140 °F)	
with display	0 +60 °C (+32 +140 °F)	
Storage temperature range	-55 +80 °C (-67 +176 °F)	
Pressure range for probes	see probe specifications	
Sample flow rate	no effect	
Measured gases	non-corrosive gases	
Electromagnetic compatibility	Complies with EMC standard	
	EN61326-1, Industrial environment	
Note: Transmitter with display test impedance of		
40 ohm is used in IEC61000-4-5 (Surge immunity)		

Inputs and Outputs

Operating voltage	10 35 VDC, 24 VAC ±20 %
with optional power supply module	100 240 VAC 50/60 Hz
Power consumption @ 20 °C (II 24VD)	\mathcal{C}

RS232 max. 25 mA $U_{out} 2 \times 0...1 V / 0...5 V / 0...10 V$ max. 25 mA I 2 x 0...20 mA max. 60 mA display and backlight + 20 mA during sensor purge max. + 110 mA

Analog outputs (2 standard, 3rd optional)

0 ... 20 mA, 4 ... 20 mA current output voltage output 0 ... 1 V, 0 ... 5 V, 0 ... 10 V Accuracy of analog outputs at 20 °C 0.05% full scale

Temperature dependence of the

± 0.005%/°C full scale analog outputs

External loads

current outputs $R_{r} < 500 \text{ ohm}$ 0 ... 1V output $R_{t} > 2 \text{ kohm}$ 0 ... 5V and 0 ... 10V outputs $R_{r} > 10 \text{ kohm}$ Max. wire size 0.5 mm² (AWG 20) stranded wires recommended RS232, RS485 (optional) Digital outputs RS232, USB Service connection Relay outputs 0.5 A, 250 VAC, SPDT (optional)

Ethernet interface (optional)

10/100Base-T Supported standards Connector RJ45 **Protocols** Telnet

WLAN interface (optional)

Supported standards 802.11b Antenna connector type RP-SMA Protocols Telnet WEP 64/128, WPA Security

Authentication / Encryption Open / no encryption

Open / WEP

WPA Pre-shared key / TKIP

WPA Pre-shared key / CCMP (a.k.a. WPA2)

Optional data logger with real-time clock

max. three with trend/min./max. values Logged parameters 10 sec. (fixed) Logging interval Max. logging period 4 years, 5 months Logged points 13.7 million points per parameter Battery lifetime min. 5 years Display

LCD with backlight, graphical trend display of any parameter

Menu languages English, Chinese, Finnish, French, German,

Japanese, Russian, Spanish, Swedish

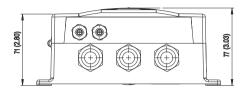
Mechanics

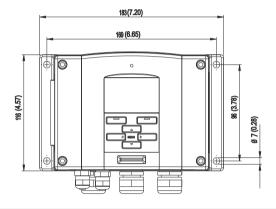
Cable bushing M20x1.5 for cable diameter 8 ... 11mm/0.31 ... 0.43" 1/2" NPT Conduit fitting User cable connector (optional) M12 series 8-pin (male) female plug with 5 m (16.4 ft.) black cable option 1 option 2 female plug with screw terminals USB-RJ45 Serial Connection Cable 219685 5.5 mm Probe cable diameter 2 m, 5 m or 10 m Standard probe cable lengths (Additional cable lengths available, please see order forms for details) G-AlSi 10 Mg (DIN 1725) Housing material Housing classification IP 66 IP65 (NEMA4X) with local display Weight

depending on selected probe, cable and modules 1.0 - 3.0 kgs

Dimensions

Dimensions in mm (inches)





DRYCAP® is a registered trademark of Vaisala.







